MBRAD5150H Taiwan Semiconductor

Th'nDPAK®

5A, 150V Schottky Barrier Surface Mount Rectifier

FEATURES

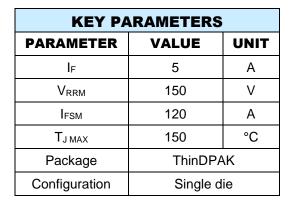
- AEC-Q101 qualified
- Low power loss, high efficiency
- Ideal for automated placement
- High surge current capability
- Moisture sensitivity level: level 1, per J-STD-020
- RoHS Compliant
- Halogen-free


APPLICATIONS

- Low voltage, high frequency, inverter
- DC/DC converter
- Freewheeling diodes
- Reverse battery protection
- Car lighting

MECHANICAL DATA

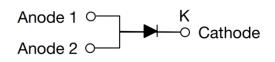
- Case: ThinDPAK
- Molding compound meets UL 94V-0 flammability rating
- Terminal: Matte tin plated leads, solderable per J-STD-002
- Meet JESD 201 class 2 whisker test
- Polarity: As marked
- Weight: 0.196g (approximately)





ROHS HALOGEN





ABSOLUTE MAXIMUM RATINGS (T _A = 25°C unless otherwise noted)				
PARAMETER		SYMBOL	MBRAD5150H	UNIT
Marking code on the device			5150	
Repetitive peak reverse voltage		V _{RRM}	150	V
Reverse voltage, total rms value		V _{R(RMS)}	105	V
Forward current		lF	5	А
Surge peak forward current single half sine-wave superimposed on rated load	t = 8.3ms	IFSM	120	А
	t = 1.0ms		260	А
Junction temperature		TJ	-55 to +150	°C
Storage temperature		Tstg	-55 to +150	°C



Taiwan Semiconductor

THERMAL PERFORMANCE			
PARAMETER	SYMBOL	ТҮР	UNIT
Junction-to-lead thermal resistance ⁽¹⁾	R _{ejl}	2.3	°C/W
Junction-to-ambient thermal resistance ⁽²⁾	Reja	13.6	°C/W
Junction-to-case thermal resistance ⁽²⁾	Rejc	3.8	°C/W

Notes:

1. With ideal heat sink

2. Units mounted on 2" x 3" x 0.25" Al-plate

ELECTRICAL SPECIFICATIO	NS (T _A = 25°C unless oth	nerwise noted)			
PARAMETER	CONDITIONS	SYMBOL	ТҮР	MAX	UNIT
Forward voltage ⁽¹⁾	$I_F = 2.5A, T_J = 25^{\circ}C$	VF	0.76	-	V
	$I_F = 5.0A, T_J = 25^{\circ}C$		0.83	0.88	V
	I _F = 2.5A, T _J = 125°C		0.60	-	V
	I _F = 5.0A, T _J = 125°C		0.67	0.71	V
Reverse current @ rated $V_R^{(2)}$	T _J = 25°C	I	-	10	μA
	T _J = 125°C	I _R	-	1	mA
Junction capacitance	$1MHz, V_R = 4.0V$	CJ	102	-	pF

Notes:

1. Pulse test with PW = 0.3ms

2. Pulse test with PW = 30ms

ORDERING INFORMATION		
ORDERING CODE	PACKAGE	PACKING
MBRAD5150H	ThinDPAK	4,500 / Tape & Reel



10000

1000

100

10

1 0.1

0.01

0.001

10

NSTANTANEOUS REVERSE CURRENT (µA)

CHARACTERISTICS CURVES

 $(T_A = 25^{\circ}C \text{ unless otherwise noted})$

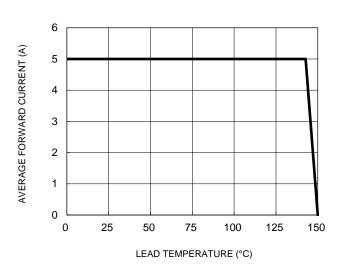


Fig.1 Forward Current Derating Curve

Fig.3 Typical Reverse Characteristics

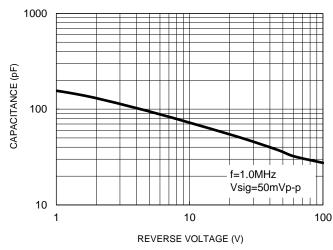
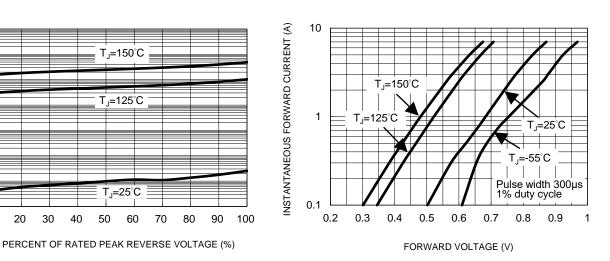
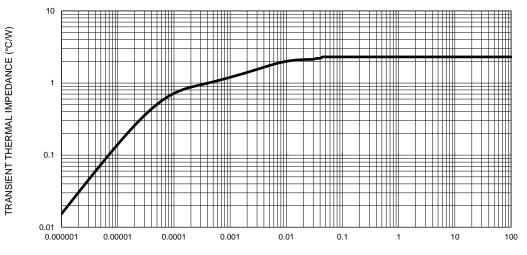


Fig.2 Typical Junction Capacitance





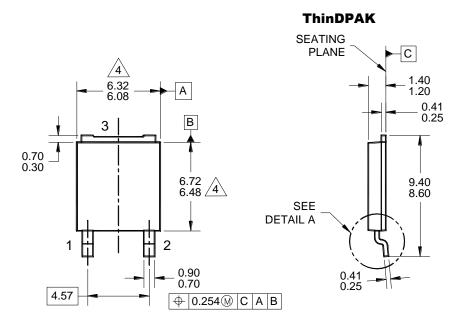


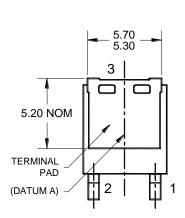


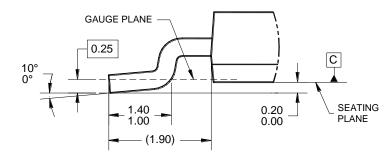
PULSE DURATION (s)



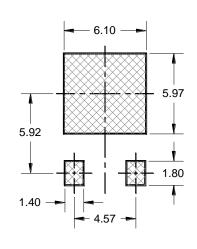
PACKAGE OUTLINE DIMENSIONS



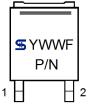




DETAIL A, ROTATED -90° (SCALE 4:1)



SUGGESTED PAD LAYOUT



MARKING DIAGRAM

YWW	= DATE CODE
F	= FACTORY CODE
P/N	= MARKING CODE

NOTES: UNLESS OTHERWISE SPECIFIED

- 1. ALL DIMENSIONS ARE IN MILLIMETERS.
- 2. DIMENSIONING AND TOLERANCING PER ASME Y14.5M-1994.
- 3. PACKAGE OUTLINE REFERENCE: JEDEC TO-252, VARIATION AE, ISSUE F.
- 4 MOLDED PLASTIC BODY DIMENSIONS DO NOT INCLUDE MOLD FLASH, PROTRUSION, OR GATE BURRS.
- 5. DWG NO. REF: HQ2SD07-TDPAK-065 REV A.



Taiwan Semiconductor

Notice

Specifications of the products displayed herein are subject to change without notice. TSC or anyone on its behalf assumes no responsibility or liability for any errors or inaccuracies.

Purchasers are solely responsible for the choice, selection, and use of TSC products and TSC assumes no liability for application assistance or the design of Purchasers' products.

Information contained herein is intended to provide a product description only. No license, express or implied, to any intellectual property rights is granted by this document. Except as provided in TSC's terms and conditions of sale for such products, TSC assumes no liability whatsoever, and disclaims any express or implied warranty, relating to sale and/or use of TSC products including liability or warranties relating to fitness for a particular purpose, merchantability, or infringement of any patent, copyright, or other intellectual property right.

The products shown herein are not designed for use in medical, lifesaving, or life-sustaining applications. Customers using or selling these products for use in such applications do so at their own risk and agree to fully indemnify TSC for any damages resulting from such improper use or sale.