

2A, 50V - 1000V High Efficient Surface Mount Rectifier

FEATURES

- Low power loss, high efficiency
- Ideal for automated placement
- Glass passivated chip junction
- Fast switching for high efficiency
- RoHS Compliant
- Halogen-free according to IEC 61249-2-21

APPLICATIONS

- Switching mode power supply (SMPS)
- Adapters
- Lighting application
- Converter

MECHANICAL DATA

- Case: DO-214AA (SMB)
- Molding compound meets UL 94V-0 flammability rating
- Terminal: Matte tin plated leads, solderable per J-STD-002
- Meet JESD 201 class 2 whisker test
- · Polarity: Indicated by cathode band
- Weight: 0.090g (approximately)

KEY PARAMETERS				
PARAMETER	VALUE	UNIT		
I _F	2	Α		
V_{RRM}	50 - 1000	V		
I _{FSM}	50	Α		
T _{J MAX}	150	°C		
Package	DO-214AA (SMB)			
Configuration	Single die			









DO-214AA (SMB)



PARAMETER	SYMBOL	HS2A	HS2B	HS2D	HS2F	HS2G	HS2J	HS2K	HS2M	UNIT
Marking code on the device		HS2A	HS2B	HS2D	HS2F	HS2G	HS2J	HS2K	HS2M	
Repetitive peak reverse voltage	V_{RRM}	50	100	200	300	400	600	800	1000	V
Reverse voltage, total rms value	V _{R(RMS)}	35	70	140	210	280	420	560	700	V
Forward current	I _F	2				Α				
Surge peak forward current, 8.3ms single half sine-wave superimposed on rated load	I _{FSM}	50					Α			
Junction temperature	TJ	- 55 to +150			°C					
Storage temperature	T _{STG}	- 55 to +150			°C					





THERMAL PERFORMANCE				
PARAMETER	SYMBOL	TYP	UNIT	
Junction-to-ambient thermal resistance	$R_{\Theta JA}$	80	°C/W	

PARAMETER		CONDITIONS	SYMBOL	TYP	MAX	UNIT
	HS2A		V _F			
	HS2B	I _F = 2A, T _J = 25°C			1.0	V
	HS2D			-	1.0	V
5	HS2F					
Forward voltage ⁽¹⁾	HS2G			-	1.3	V
	HS2J					
	HS2K			-	1.7	V
	HS2M					
Reverse current @ rated V _R ⁽²⁾		T _J = 25°C		-	5	μA
		T _J = 125°C	I _R	-	150	μΑ
	HS2A		CJ			
	HS2B	1MHz, V _R = 4.0V		50		
	HS2D				-	pF
Junction capacitance	HS2F					
Junction capacitance	HS2G					
	HS2J					
	HS2K			30	-	pF
	HS2M					
Reverse recovery time	HS2A		t _{rr}			
	HS2B			-	50	
	HS2D					ns
	HS2F					
	HS2G	$I_{rr} = 0.25A$	rr rr			
	HS2J					
	HS2K			-	75	ns
	HS2M					

Notes:

- 1. Pulse test with PW = 0.3ms
- 2. Pulse test with PW = 30ms

ORDERING INFORMATION				
ORDERING CODE ⁽¹⁾	PACKAGE	PACKING		
HS2x	DO-214AA (SMB)	3,000 / Tape & Reel		

Notes:

1. "x" defines voltage from 50V(HS2A) to 1000V(HS2M)



CHARACTERISTICS CURVES

 $(T_A = 25^{\circ}C \text{ unless otherwise noted})$

Fig.1 Forward Current Derating Curve

3 VERAGE FORWARD CURRENT (A)

O 25 50 75 100 125 150

LEAD TEMPERATURE (°C)

Fig.2 Typical Junction Capacitance

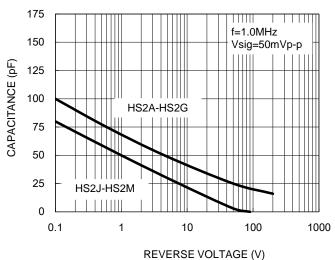


Fig.3 Typical Reverse Characteristics

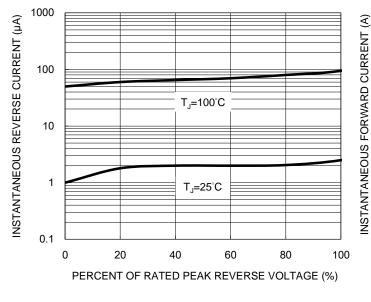
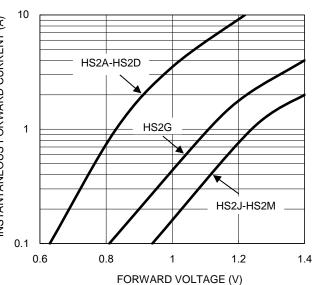


Fig.4 Typical Forward Characteristics





CHARACTERISTICS CURVES

(T_A = 25°C unless otherwise noted)

Fig.5 Maximum Non-Repetitive Forward Surge Current

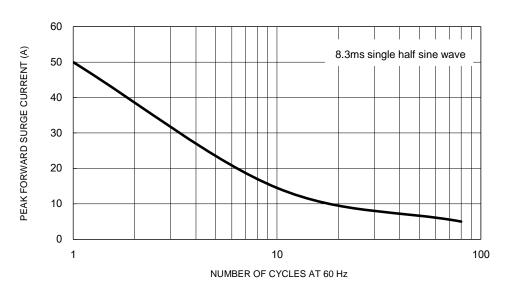
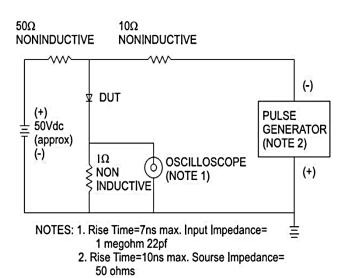
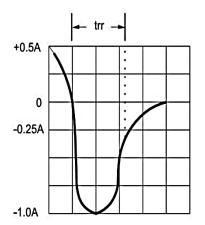


Fig.6 Reverse Recovery Time Characteristic and Test Circuit Diagram



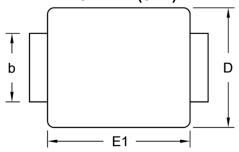


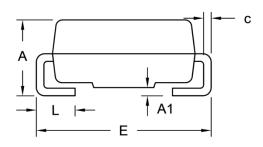




PACKAGE OUTLINE DIMENSIONS

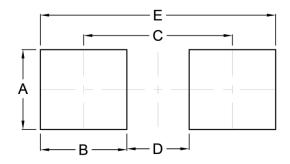
DO-214AA (SMB)





DIM.	Unit (mm)		Unit (inch)	
Dilvi.	Min.	Max.	Min.	Max.
Α	1.95	2.65	0.077	0.104
A1	0.05	0.20	0.002	0.008
b	1.95	2.20	0.077	0.087
С	0.15	0.31	0.006	0.012
D	3.30	3.95	0.130	0.156
E	5.10	5.60	0.201	0.220
E1	4.05	4.60	0.159	0.181
L	0.75	1.60	0.030	0.063

SUGGESTED PAD LAYOUT



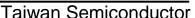
Symbol	Unit (mm)	Unit (inch)
Α	2.30	0.091
В	2.50	0.098
С	4.30	0.169
D	1.80	0.071
E	6.80	0.268

MARKING DIAGRAM



= Marking Code P/N G = Green Compound

ΥW = Date Code F = Factory Code





Notice

Specifications of the products displayed herein are subject to change without notice. TSC or anyone on its behalf, assumes no responsibility or liability for any errors or inaccuracies.

Purchasers are solely responsible for the choice, selection, and use of TSC products and TSC assumes no liability for application assistance or the design of Purchasers' products.

Information contained herein is intended to provide a product description only. No license, express or implied, to any intellectual property rights is granted by this document. Except as provided in TSC's terms and conditions of sale for such products, TSC assumes no liability whatsoever, and disclaims any express or implied warranty, relating to sale and/or use of TSC products including liability or warranties relating to fitness for a particular purpose, merchantability, or infringement of any patent, copyright, or other intellectual property right.

The products shown herein are not designed for use in medical, life-saving, or life-sustaining applications. Customers using or selling these products for use in such applications do so at their own risk and agree to fully indemnify TSC for any damages resulting from such improper use or sale.