

# 1A, 400V - 1000V Standard Bridge Rectifier

#### **FEATURES**

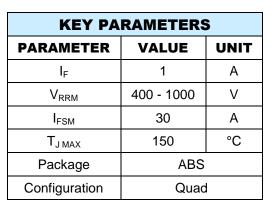
- Glass passivated chip junction
- Ideal for automated placement
- Reliable low cost construction utilizing molded plastic technique
- High surge current capability
- UL Recognized File # E-326854
- Moisture sensitivity level: level 1, per J-STD-020
- RoHS Compliant
- Halogen-free according to IEC 61249-2-21

#### **APPLICATIONS**

- Switching mode power supply (SMPS)
- Adapters
- Lighting application

#### **MECHANICAL DATA**

- Case: ABS
- Molding compound meets UL 94V-0 flammability rating
- Terminal: Matte tin plated leads, solderable per J-STD-002
- Meet JESD 201 class 1A whisker test
- Polarity: As marked
- Weight: 0.120g (approximately)



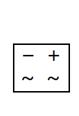


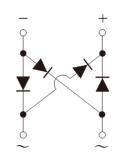






**ABS** 





ABSOLUTE MAXIMUM RATINGS (T <sub>A</sub> = 25°C unless otherwise noted)							
PARAMETER		SYMBOL	ABS4-K	ABS6-K	ABS8-K	ABS10-K	UNIT
Marking code on the device			ABS4	ABS6	ABS8	ABS10	
Repetitive peak reverse voltage		$V_{RRM}$	400	600	800	1000	V
Reverse voltage, total rms value		$V_{R(RMS)}$	280	420	560	700	V
Forward current	On glass-epoxy	l <sub>F</sub>	0.8			Α	
	On aluminum substrate		1.0			Α	
Peak forward surge current, 8.3ms single half sine-wave superimposed on rated load		I <sub>FSM</sub>	30				Α
Rating for fusing (t<8.3ms)		l <sup>2</sup> t	3.74			A <sup>2</sup> s	
Junction temperature		TJ	- 55 to +150			°C	
Storage temperature		T <sub>STG</sub>	- 55 to +150			°C	

1

THERMAL PERFORMANCE				
PARAMETER	SYMBOL	TYP	UNIT	
Junction-to-lead thermal resistance	$R_{\Theta JL}$	25	°C/W	
Junction-to-ambient thermal resistance	$R_{\Theta JA}$	80	°C/W	

ELECTRICAL SPECIFICATIONS (T <sub>A</sub> = 25°C unless otherwise noted)					
PARAMETER	CONDITIONS	SYMBOL	TYP	MAX	UNIT
Forward voltage per diode <sup>(1)</sup>	I <sub>F</sub> = 0.4A, T <sub>J</sub> = 25°C	$V_{F}$	-	0.95	V
Deverse surrent @ reted // per diade(2)	T <sub>J</sub> = 25°C	I <sub>R</sub>	-	10	μA
Reverse current @ rated V <sub>R</sub> per diode <sup>(2)</sup>	T <sub>J</sub> = 125°C		-	150	μΑ

#### Notes:

- 1. Pulse test with PW = 0.3ms
- 2. Pulse test with PW = 30ms

ORDERING INFORMATION				
ORDERING CODE <sup>(1)</sup>	PACKAGE	PACKING		
ABSx-K	ABS	5,000 / Tape & Reel		

#### Notes:

1. "x" defines voltage from 400V(ABS4-K) to 1000V(ABS10-K)

2 Version: C2103



#### **CHARACTERISTICS CURVES**

 $(T_A = 25^{\circ}C \text{ unless otherwise noted})$ 

**Fig.1 Forward Current Derating Curve** 

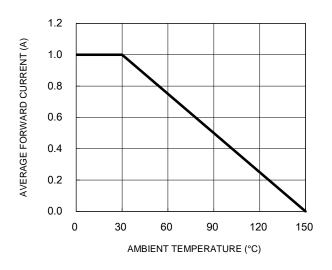


Fig.3 Typical Reverse Characteristics

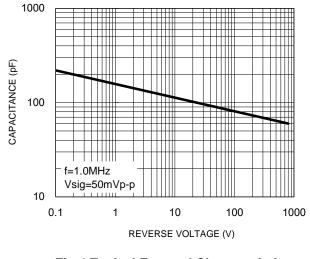
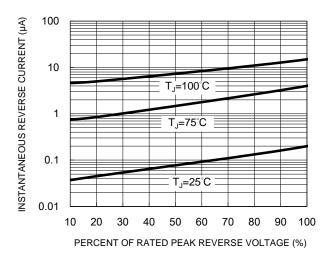


Fig.2 Typical Junction Capacitance

**Fig.4 Typical Forward Characteristics** 



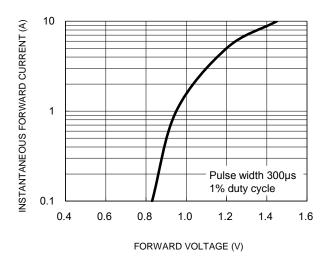
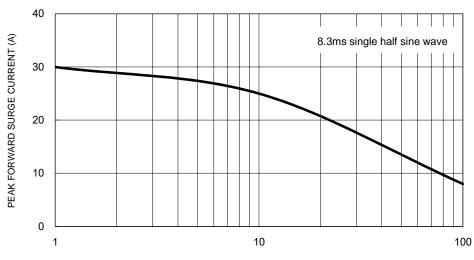


Fig.5 Maximum Non-Repetitive Forward Surge Current

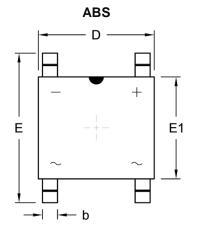


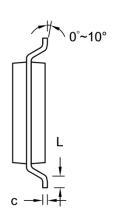
NUMBER OF CYCLES AT 60 Hz

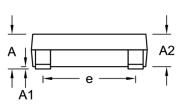




## **PACKAGE OUTLINE DIMENSIONS**

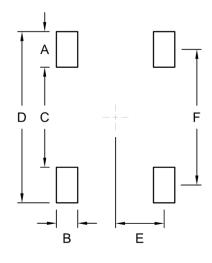







DIM.	Unit	(mm)	Unit (inch)		
DIN.	Min.	Max.	Min.	Max.	
Α	1.40	1.60	0.055	0.063	
A1	0.05	0.15	0.002	0.006	
A2	1.35	1.45	0.053	0.057	
b	0.60	0.70	0.024	0.028	
С	0.15	0.25	0.006	0.010	
D	4.90	5.10	0.193	0.201	
E	6.25	6.65	0.246	0.262	
E1	4.30	4.50	0.169	0.177	
е	3.90	4.10	0.154	0.161	
L	0.30	0.70	0.012	0.028	

### **SUGGESTED PAD LAYOUT**



Symbol	Unit (mm)	Unit (inch)
Α	1.50	0.059
В	0.90	0.035
С	4.22	0.166
D	7.22	0.284
E	2.05	0.081
F	5.72	0.225

## **MARKING DIAGRAM**



P/N = Marking Code YW = Date Code

F = Factory Code



Taiwan Semiconductor

## **Notice**

Specifications of the products displayed herein are subject to change without notice. TSC or anyone on its behalf, assumes no responsibility or liability for any errors or inaccuracies.

Purchasers are solely responsible for the choice, selection, and use of TSC products and TSC assumes no liability for application assistance or the design of Purchasers' products.

Information contained herein is intended to provide a product description only. No license, express or implied, to any intellectual property rights is granted by this document. Except as provided in TSC's terms and conditions of sale for such products, TSC assumes no liability whatsoever, and disclaims any express or implied warranty, relating to sale and/or use of TSC products including liability or warranties relating to fitness for a particular purpose, merchantability, or infringement of any patent, copyright, or other intellectual property right.

The products shown herein are not designed for use in medical, life-saving, or life-sustaining applications. Customers using or selling these products for use in such applications do so at their own risk and agree to fully indemnify TSC for any damages resulting from such improper use or sale.